Both Governor Raimondo and Governor Baker have issued stay at home advisories for residents of Rhode Island and Massachusetts. Therefore, all Narragansett Council properties will suspend overnight camping until these advisories have been lifted.

Please note that mask wearing is mandatory at all Scouting functions, both indoors and outdoors.

UNIT PROGRAM RESOURCE

Planning Safe Overnighters During a Pandemic



Table of Contents

Forward fro	om the Narragansett Council	1
Unit Progra	am Plan Checklist	2
When plan	ning to attend a COUNCIL-RUN camping weekend	3
When plan	ning to run a camping weekend on COUNCIL property	4
When plan	ning to run a camping trip off COUNCIL property	5
State and L	ocal Guidelines	6
Step 1:	Establishing a Unit Program Plan	7
	Possible Camping Trip Types	7
	Indoor vs. Outdoor Guidelines	7
	Transportation	8
	Dining	8
	Tenting	9
	Program Safety	9
	Choosing Activities that Fit Your Plan	10
	"Can My Unit Hold Our Camping Trip?"	10
	Face Coverings	11
	Hygiene Stations	12
	Pre-Event Screening Plan	12
	Communication Plan	12
	COVID-19 Participant Inherent Risk Statement/Waiver	13
	Sample Contact Log	14
	Participant Health Screening Checklists	15-17
	Identifying High Risk Individuals	18
Step 2:	Communicating with Your Families	19
Step 3:	Camping Implementation	20
Step 4:	Review and Adjust	21
	What if someone in your unit tests positive?	21
Scout Unit	COVID Plan Template	22
Overnight (Camping during COVID and EEE Outbreak	23



FORWARD FROM THE NARRAGANSETT COUNCIL

To Our Scouting Family,

November 3, 2020

Health and safety are always our first priority here in the Narragansett Council. With the Coronavirus still spreading, we are taking the necessary steps to ensure the safety of our programs. Units at this time must camp within the boundaries of their own state. As of 10/27, Connecticut units may camp in Rhode Island. Unfortunately, due to the latest stay at home advisory from Massachusetts Governor Baker, Camps Norse, Buxton, and Cachalot are closed for overnight camping until this advisory is lifted. Daytime activities, however, will be allowed at these three Massachusetts properties.

Be assured that we follow the recommended guidelines of our state leadership and monitor changes on a daily basis. The Narragansett Council is taking steps to ensure the safety of its Scouts and families. Please use discretion when making decisions about your local unit meetings and activities. If you or a member of your family is or has been sick, please stay at home. Safety at all levels is our priority and we need everyone's help to keep us all safe and healthy.

Weekend camping is now available at our Rhode Island properties: Yawgoog, Aquapaug, and Buck Hill. Please be aware that when a units makes a reservation, the campsite will be assigned based on the number of scouts and leaders attending the camping trip so that social distancing guideline may be followed when single-tent camping.

Please note that no unit will be allowed to camp without a reservation due to our mandated cap for participants at each of our properties.

The maximum number of units at each of our properties as follows:

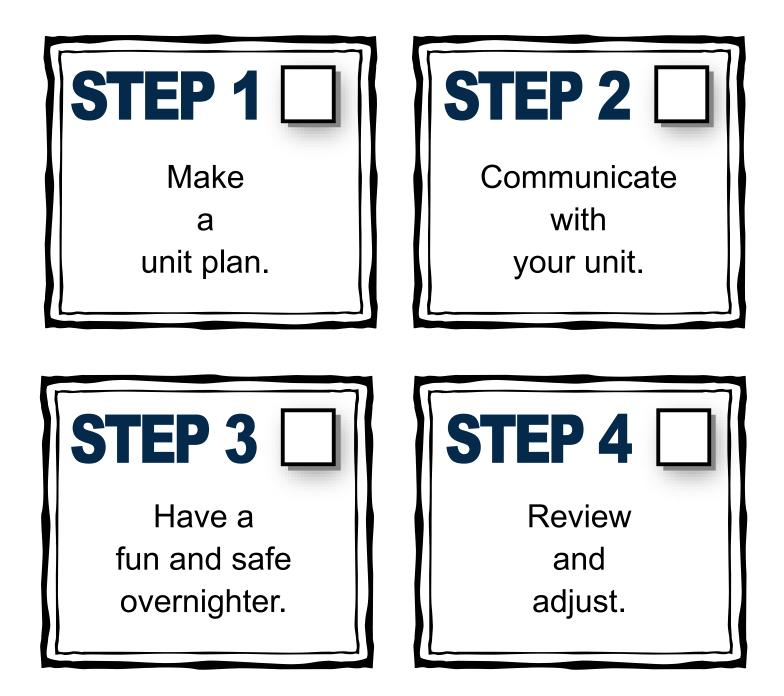
- Yawgoog 6
- Aquapaug 6
- Buck Hill 6

Thank you for your continued cooperation,

Thomas Sisson Reservation Director Yawgoog Scout Reservation www.yawgoog.org



UNIT CAMPING PLAN CHECKLIST





When planning to attend a COUNCIL-RUN camping weekend...

PLEASE NOTE THE FOLLOWING:

- Our dining halls and food service follow the strictest state guidelines mandated for Restaurants.
- Our Trading Posts follow state guidance for Retail Stores and Businesses.
- Our staff has been educated on proper sanitation and social distancing.
- Hand sanitation locations will be clearly marked.
- All participants will be reminded of the guidelines and to follow the COVID-19 three "W"s: WASH your hands, WATCH your distance, WEAR your face mask! Guideline signs will be posted at various locations through our camps.
- Shared equipment will be sanitized before and after participant use.
- Bathrooms will be cleaned and sanitized three times each day. Units should plan to do additional cleaning as needed.
- Participants will wash/sanitize hands before entering and leaving program areas.
- In program areas where masks cannot be worn (i.e. while swimming, etc.), social distancing will be strictly monitored and enforced.
- Arrival and departure times will be by appointment to avoid unplanned gatherings of groups.
- At Camp Yawgoog, arriving units will be met outside of the Bucklin where paperwork and payments will be reviewed and collected. Only one adult should represent the unit for this initial meeting with staff.
- All unit activities run by the unit should be low or no-contact activities. Any unit equipment shared by multiple participants will need to be sanitized between usage.
- All units should maintain a participation log which contains date of meeting/outing/activity, name, and best contact for each and every participant in case contact tracing is warranted.
- Besides health forms, paperwork will include the COVID-19 Participant Inherent Risk Statement/ Waiver signed by a parent or guardian for each minor and one for each adult, as well as the health screen checklist (both included in this guide), and the Yawgoog Code of Honor acknowledgement.
- Please review TRANSPORTATION and TENTING guidance in this guide.
- If your unit has a confirmed positive COVID-19 case, please notify the council at ncbsa.org/ covidreport.



When planning to run a camping weekend on COUNCIL property...

PLEASE NOTE THE FOLLOWING:

- Please follow the DINING guidelines in this resource when planning menus and food service.
- Additional self-programming guidance is included in the guidebook to help plan safe activities.
- Our Trading Posts follow state guidance for Retail Stores and Businesses.
- Hand sanitation locations will be clearly marked.
- All participants must be reminded of the guidelines and to follow the COVID-19 three "W"s: WASH your hands, WATCH your distance, WEAR your face mask! Guideline signs will be posted at various locations through our camps.
- Shared equipment must be sanitized before and after participant use.
- Bathrooms will be cleaned and sanitized each day. Units should plan to do additional cleaning as needed.
- Participants must be encouraged to wash/sanitize hands before entering and leaving program areas and before every meal.
- In program areas where masks cannot be worn (i.e. while swimming, etc.), social distancing must be strictly monitored and enforced.
- Arrival and departure times will be scheduled to avoid unplanned gatherings of groups.
- Arriving units will be met outside of the Bucklin where paperwork will be reviewed and collected. Only one adult should represent the unit for this initial meeting with staff.
- All unit activities run by the unit should be low or no-contact activities. Any unit equipment shared by multiple participants will need to be sanitized between usage.
- All units should maintain a participation log which contains date of meeting/outing/activity, name, and best contact for each and every participant in case contact tracing is warranted.
- Besides health forms, paperwork will include the COVID-19 Participant Inherent Risk Statement/ Waiver signed by a parent or guardian for each minor and one for each adult, as well as the health screen checklist (both included in this guide).
- Please review TRANSPORTATION and TENTING guidance in this guide.
- If your unit has a confirmed positive COVID-19 case, please notify the council at ncbsa.org/ covidreport.



When planning to run a camping trip off COUNCIL property...

PLEASE NOTE THE FOLLOWING:

- All participants MUST wear a facemask at all times at all activities, indoors and outdoors.
- Please review TRANSPORTATION guidance when travelling to/from camp.
- Single-tent camping or sharing tents of members from the same household are allowed. Please review TENTING guidance.
- Please follow the DINING guidelines in this resource when planning menus and food service.
- Units will need to ensure and/or provide hand sanitation stations.
- All participants must be reminded of the guidelines and to follow the COVID-19 three "W"s: WASH your hands, WATCH your distance, WEAR your face mask! Guideline signs will be posted at various locations through our camps.
- Shared equipment must be sanitized before and after participant use.
- Bathroom facilities/porta-potties must be cleaned and sanitized each day.
- Participants must be encouraged to wash/sanitize hands before entering and leaving program areas and before every meal.
- In program areas where masks cannot be worn (i.e. while swimming, etc.), social distancing must be strictly monitored and enforced.
- All unit activities run by the unit should be low or no-contact activities. Any unit equipment shared by multiple participants will need to be sanitized between usage.
- Additional self-programming guidance is included in this guidebook to help plan safe activities.
- All units should maintain a participation log which contains date of meeting/outing/activity, name, and best contact for each and every participant in case contact tracing is warranted.
- Besides health forms, required paperwork should include the COVID-19 Participant Inherent Risk Statement/Waiver signed by a parent or guardian for each minor and one for each adult, as well as the health screen checklist (both included in this guide).
- If your unit has a confirmed positive COVID-19 case, please notify the council at ncbsa.org/ covidreport.



State and Local GUIDELINES

When planning to engage in any sort of activity, it is important to ensure that you are following all State and local guidelines. The Narragansett Council also have guidance for safe outings and meetings. In the event that these guidelines conflict, the stricter regulation is the one that will be followed.

As part of the local guidelines that need to be consider, units should contact their Charter Organization to learn what requirements they have in place. Even if a unit is not planning to meet at their Charter Organization's facility, they must follow their guidelines as well.

The State guidelines that need to be followed are:

- Maintain 6 feet of distance between all participants.
- Meetings indoors are limited in size by state.*
- Meetings outdoors are limited in size by state.*
- Health checks/screening done at every gathering
- Mask must be worn at all indoor and outdoor activities.
- A log book recording each participant with contact information for every activity and gathering should be maintained.

*The current Rhode Island guidelines can be found at https://reopeningri.com/

*The current Massachusetts guidelines can be found at <u>https://www.mass.gov/info-details/covid-19-public-health-guidance-and-directives</u>

*The current Connecticut guidelines can be found at https://portal.ct.gov/Coronavirus/Covid-19-Knowledge-Base/Latest-Guidance

*The Narragansett Council also has guidance specific to Scouting activities which can be found at

http://www.narragansettbsa.org/about-us/scouting-news/coronavirusinformation/72732





Establishing A Unit Camping Plan

POSSIBLE CAMPING TRIP TYPES

As campgrounds open and restrictions lessen, this resource guide will address three different opportunities for overnighters: those on the Narragansett Council properties with Council-provided program, camping at the Narragansett Council properties without council provided program, and camping on non-council properties.

Everyone's safety is of the utmost concern for our families. Use this resource to help guide your discussion when planning your unit's next overnighter. The goal is that every unit has a plan that is communicated to their families so that everyone will feel safe and included.

INDOOR VS. OUTDOOR GUIDELINES

Due to the different (and ever-changing) guidelines for indoor and outdoor activities, it is important to evaluate the different social distancing measures for both settings. Check your state requirements for current maximum number for inside and outdoor activities. All groups should be "stable" groups, meaning composed of the same scouts and leaders each week. Multiple groups with the maximum number of participants can meet indoors as long as the groups do not mix and are socially distanced from each other– i.e. in separate rooms or at opposite corners of the hall. Although outside meeting can accommodate a larger stable group number, the same applies for multiple groups meeting together– it is possible as long as the groups do not intermingle and a distance of 25 feet can be maintained between the groups. Anyone not included in the group of 25 must maintain at least a 14 foot distance from the group; this includes in-structors, teachers, siblings, and parents.

At our Council properties, cabins and/or congregate buildings will not be available for use by units unless otherwise indicated- dependent on group size and usage purpose.

Units should ask these questions when preparing for each overnighter:

- 1. How many participants will attend this outing?
- 2. What is the capacity of the facility we would like to use based on the guidelines?
- 3. How will social distancing be enforced and maintained at this event?
- 4. What activities are possible while following these guidelines?







BOY SCOUTS OF AMERICA NARRAGANSETT COUNCIL

TRANSPORTATION

For Unit camping, the best practice is to encourage only members of the same household to ride together. Any other arrangements are at the discretion of individual parents.

If sharing a vehicle, masks should be worn at all times and passengers should sit as far apart as possible. Surfaces should be sanitized both before and after the trip. **Remember that all drop-offs and pick-ups should not included congregating of groups of adults and/or participants!**

DINING

If your unit will be serving food, it is very important to take steps to limit the risks of spread. These best practices will help you safely limit the risk:

Clean and disinfect common surfaces between groups

Although not the usual Scouting way, use of disposable dinnerware, cookware, and utensils is encouraged at this time.

Keep everyone 6 feet apart- maintain social distancing at all times.

For large groups, stagger meal times to minimize the number of people dining inside at one time.

Assign seats for the duration of the meal.

Avoid buffet-style, salad bars, self-service, table, counter food service, and other configurations that require diners to use shared utensils.

Prioritize use of "grab-n-go" serviced (i.e. boxed meals), in which meals are packaged or assembled on a tray for diners to retrieve or plate meals individually.

Discontinue the use of beverage dispensers (e.g., fountain drink dispensers, common milk pitchers, etc.). Arrange bottles of beverage choices along a table or counter for diners to retrieve.

When serving meals, designate one or two servers to plate or prepare food for serving. Designated servers should have freshly washed/sanitized hand, wear gloves & facemasks and not contaminate gloves by touching other surfaces (i.e. their face, hair, or prep counter, etc.).

Discontinue the use of shared condiments. Offer condiment packets along with the meal. Post signs reminding diners of the guidelines such as handwashing, maintaining social distance, using assigned seats, etc.

Remember the following points for serving any food:

- 1. Plan a menu that limits shared utensils.
- 2. Maintain social distancing throughout the meal for everyone except family units.
- 3. Disinfect and sanitize regularly.
- 4. Remind and reinforce guidelines.







TENTING

Camping is a major part of Scouting, but socially distancing in multi-person tents presents some obvious challenges. The best practice is to tent individually or with members of the same household. If larger tents are shared, social distancing should be maintained (6ft between sleeping bags) and head-to-toe sleeping is preferred, if this is the only option for your Scouts. As previously stated, Individual tents, or hammocks, and bivys are recommended for all participants as the safest method of camping.

As always, Youth Protection guidelines must be followed at all times.

Units should consider the following for each activity:

- 1. Verify camping facilities/capacity.
- 2. Verify participant count.
- 3. Verify that the unit and facility have the capacity for all participants to tent while socially distanced. If the answer is "no", then a new locations needs to be found.



PROGRAM SAFETY

Every camping trip should be evaluated for safety during the COVID-19 pandemic. Not all activities that have been safe in Scouting will be safe during the pandemic. It is also important to remember that "safe" does not mean risk-free. Factors to consider when choosing an activity should include the ability of all participants to maintain the mandated social distance of six feet, the necessity (or lack thereof) to share equipment, and ease of sanitizing any equipment that must be shared between use.

Every activity should be evaluated for the following:

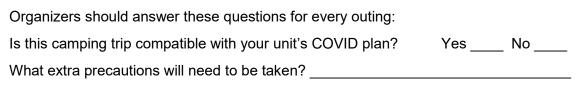
- 1. Can all participants stay 6 feet apart? Yes ____ No ____
- 2. Will each participant have their own equipment to use? Yes _____ No _____
- 3. Can shared equipment be sanitized? Yes ____ No ____
- 4. Can food be shared by individual households only? Yes ____ No ____
- 5. Is frequent handwashing/sanitizing possible? Yes ____ No ____

Any "NO" answer indicates a change of plans is needed.



CHOOSING ACTIVITIES THAT FIT YOUR PLAN

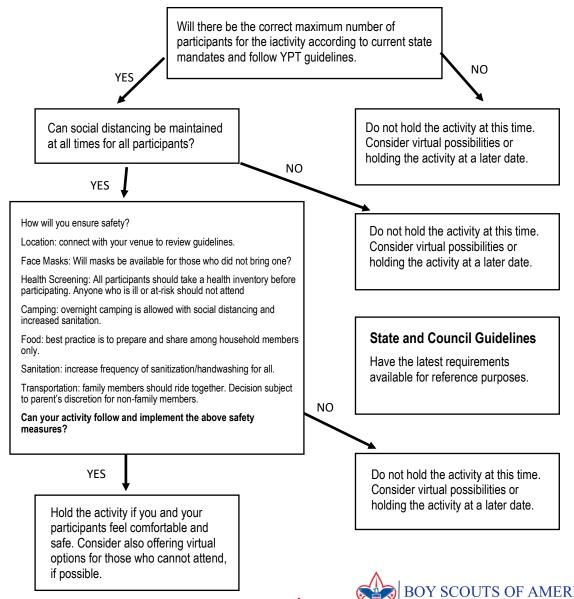
Now that your unit has developed it's COVID camping plan and secured a place to camp, it is time to actually plan your camping activities. Start brainstorming fun activities or rethink creative ways to offer programs that were cancelled due to COVID. Remember to evaluate your ideas against the protocols and considerations of your unit's camping plan.



Can activities at this overnighter be offered in a hybrid method? Yes _____ No _____

Use the flow chart below to help guide your decision-making.

Can my unit hold our camping trip?





ALL ABOUT FACE COVERINGS

As of September 4, 2020, State guidelines mandate the wearing of face coverings for all gatherings of persons not from the same household.

The executive order states that anyone, "who is in a place open to the public, whether indoors or outdoors, shall cover their mouth and nose with a mask or cloth face covering." There are exceptions for young children and people with disabilities or underlying health conditions.



Please check current local guidelines for changes to this executive order.





HYGIENE STATIONS

Units should develop a Hygiene station to be used at every event. Depending on the type of camping, this could be a location for hand sanitizer, a designated hand washing sink, or a "camp sink" like the one found here:

https://www.instructables.com/id/Camp-Sink-Temporary-Hand-Washing-Station/

For camping weekends or any activity that involves soiling of hands, it is recommended that a hand washing option be available.

Before each activity, organizers should ensure that these steps are followed:

- 1. Determine if handwashing or sanitizing is ideal for this activity.
- 2. If hand washing is preferred, determine if the activity location has suitable facilities.
- 3. If suitable handwashing facilities are not available, determine how to construct a substitute.
- 4. Establish a plan to clearly mark and notify families of the location of each hygiene station.

PRE-EVENT SCREENING

All participants should complete a screening checklist before participation in an activity.

Before each event, organizers should ensure these steps are followed:

- 1. All potential participants should receive the screening checklist at least 48 hours prior to the event.
- 2. All potential participants should be reminded to bring their completed screening checklist for review prior to the event.
- \bot 3. Units should print and bring extra copies of screening checklist to the event.
- 4. Units must collect a screening checklist from every individual present or conform that a screening checklist has been completed by each individual present.
- 5. The Narragansett Council also requires that participants sign a COVID 19 Participant Inherent Risk Statement/Waiver in acknowledgement that although events will be run safely, there is still an inherent risk of infection for participants.

COMMUNICATION PLAN

Units should establish a communication plan to ensure that all adults are aware of procedures before any in-person activity, are reminded of protocols before each activity, and are aware of ways that they can participate in-person and through virtual means.

A communication plan should address the following topics:

- 1. How will communications be sent to parents and leaders?
- 2. When will communications be sent?
- 3. Who will send communications about a suspected or confirmed case of COVID-19?
- 4. Who should parents contact if they have a suspected or confirmed case of COVID-19?
- 5. How will alternate ways of participation be communicated to families?





COVID-19

ASSUMPTION OF EXPOSURE AND INHERENT RISK, RELEASE OF LIABILITY, WAIVER OF CLAIMS, INDEMNITY AGREEMENT, AND DECLARATION

I, the undersigned parent or legal **guardian of the** child named below, hereby consent to my and/or my child's participation in an Official Scout Activity ("**Scout Activity**") during the COVID-19 pandemic and agree to the following:

COVID-19. COVID-19 is a mild to severe upper respiratory disease caused by the virus SARS-CoV-2 ("COVID-19"). Experts have said that people with COVID-19 may show no signs or symptoms of illness, but can still spread the virus, and people may be contagious before their symptoms occur. Someone with COVID-19 may pass the required health screenings and be allowed into camp or the activity.

We also know the very nature of Scouting activities and camp makes social distancing and use of face masks difficult in many situations and impossible in others. We cannot ensure that all participants will follow all guidelines at all times.

Potential Exposure. I understand that COVID-19 is considered highly contagious and is primarily spread from person to person, including asymptomatic persons. COVID-19 is more likely to be spread when people are within approximately six feet of one another. I understand that while attending a Scout Activity, I and/or my child may be within six feet of other people.

Inherent Risks. Exposure to COVID-19 includes certain risks, not all of which can be described herein, but may include coughing, shortness of breath, difficulty breathing, fever, chills, shaking, muscle pain, headache, sore throat, loss of taste or smell, pain or pressure in the chest, confusion, inability to wake, and death. The Boy Scouts of America, Narragansett Council (NC) has put in place preventative measures to reduce the spread of COVID-19; however, NC cannot guarantee that you or your child(ren) will not become infected with COVID-19. Further, attending Scouting activities or NC properties could increase your risk and your child(ren)'s risk of contracting COVID-19.

Assumption of COVID-19 Exposure and Inherent Risks. I have read the previous statements regarding COVID-19 exposure and risks ("**COVID-19 Exposure**") inherent in attending a Scout Activity. I understand and appreciate the COVID-19 Exposure risk inherent in attending a Scout Activity and that health-related reactions may manifest as a result of attending a Scout Activity. I agree that my attendance and or my child's attendance at a Scout Activity is voluntary and hereby knowingly assume the risk of any and all COVID-19 Exposure.

Every staff member, volunteer, Scouting and non-Scouting family has to evaluate their unique circumstances and make an informed decision before attending Scouting activities or camp. We hope this information will be helpful as you make that choice.

Waiver, Release, and Indemnification. In consideration of being allowed to participate in a Scout Activity and other good and valuable consideration, the receipt and sufficiency of which I hereby acknowledge, and on behalf of my child and myself, and our respective estates, heirs, and assigns, I knowingly, and with informed consent, do hereby waive, release, agree to defend and indemnify, and shall hold harmless the Boy Scouts of America, the Narragansett Council, Boy Scouts of America, my Unit and Chartering Organization, and all of their respective executives, employees, officers, volunteers, agents, owners, affiliates, directors, partners, managers, members, and agents (collectively, "Released Parties") from and against all demands, claims, losses, injury, damages, liability, attorneys' fees, costs, and/or expenses of litigation, in law or in equity, whether known or unknown, that have arisen or may arise from any COVID-19 Exposure and my participation in the Scout Activity that involve any damage, loss, or injury to me and or my child. I promise not to sue any of the Released Parties for any such demands, claims, or liability. This waiver, release, indemnification agreement, and promise not to sue shall apply to any and all claims of negligence, but does not apply to any claims of criminal conduct, gross negligence, or willful conduct.

This document is revocable, prospectively only, by a writing signed by me that bears the date the revocation is delivered to the abovementioned Council.

Please Print		
Child's Name (if applicable)		Date
Adult Leader, Volunteer, or Parent/Legal Guardian of Child		
Signature of Adult Leader, Volunteer, or Participant, Parent/Leg	al Guardian of Child	
Cell Phone	Home Phone	

Please note that this form should be kept on file for one year from date and is required to be reviewed/renewed annually. It is not required for participants to complete additional forms in the interim where there is one already on file within the year of signature. It will be required for participants to complete a new form when attending an activity at a location where said document is not on file.



Sample Contact Log (For youth participants, use parent's/guardian's contact information)

Event:	Location:	Date:
Participant's Name (Adults and youth)	Email	Best Phone Number



REOPENING RI COVID-19 Screening Tool

Recommended tool to screen employees, clients, and/or visitors for symptoms of COVID-19.

SYMPTOMS

HAVE YOU HAD ANY OF THE FOLLOWING SYMPTOMS IN THE PAST THREE DAYS THAT ARE NOT Explained by Allergies or a non-infectious cause?	YES	NO
COUGH		
SHORTNESS OF BREATH OR DIFFICULTY BREATHING		
FEVER OR CHILLS		
MUSCLE OR BODY ACHES		
SORE THROAT		
HEADACHE		
NAUSEA OR VOMITING		
DIARRHEA		
RUNNY NOSE OR STUFFY NOSE		
FATIGUE		
RECENT LOSS OF TASTE OR SMELL		

RISK FACTORS

	YES	NO
Have you been in close contact (less than six feet) with anyone with COVID-19 or symptoms of COVID-19 in the past 14 days? ¹		
Have you traveled anywhere outside the 50 United States in the past 14 days?		
Have you traveled to Rhode Island for a non-work-related purpose from another city, town, county, or state that currently has a stay-at-home restriction, a shelter-in-place restriction, or a similar restriction, declaration, or announcement due to a COVID-19 outbreak? ²		
Have you been directed to quarantine or isolate by the Rhode Island Department of Health or a healthcare provider in the past 14 days? If so, when does/did your quarantine or isolation period end?		
IF YOU HAVE ANSWERED "YES" TO ANY OF THE QUESTIONS ABOVE, AND YOU CANNOT EXPLA SYMPTOMS BY KNOWN ALLERGIES OR NON-INFECTIOUS ILLNESSES, THEN YOU CANNOT ENT BUILDING FOR THE SAFETY OF OTHERS • Employees: Please contact your supervisor and your Human Resources representative.		
 Visitors: Please call to discuss when you can return to this facility. 		

¹ Does not apply to people who come into contact with people with symptoms of COVID-19 during the course of their daily work while wearing full and appropriate personal protective equipment (PPE). See https://www.cdc.dov/coronevinue/2019-ncov/hcp/duidence-risk-seesement-hcp.html for more information.

² Public health, public safety, and healthcare workers are exempt. Does not apply to anyone traveling for medical treatment, to attend funeral or memorial services, to obtain necessities like groceries, gas, or medication, to drop off or pick up children from day care, or to anyone who must work on their boats.

06/17/2020

RHC TST.A reopeningri.com | health.ri.gov/covid An official publication of the State of Rhode Island



Massachusetts Self-screening checklists

- Have you tested positive for or have been clinically diagnosed with COVID-19 within the last 14 days?
- Are you currently experiencing, or have experienced within the last 3 days, symptoms of COVID-19, such as:

fever or chills sore throat new symptoms of a severe cough shortness of breath severe muscle pain headache loss of taste or smell extreme fatigue nausea, diarrhea, or vomiting

- Have you been advised to self-quarantine by a medical professional within the last 14 days?
- Have you been required to quarantine under the Mandatory 14 Day Quarantine Requirement for Travelers Arriving in Massachusetts

(See Guidance for Travelers arriving in the Commonwealth of Massachusetts)?

- Do you live with someone who has tested positive for or has been clinically diagnosed with COVID-19 within the last 14 days?
- Are you awaiting COVID-19 test results or live with someone who is awaiting COVID-19 test results?

COVID	-19 Daily Se	lf Checklist	No.
Do you have a fever (tem fever reducing medicatio	-	3ºF) without havin	g taken any
Loss of Smell or Taste?	Muscle Aches?	Sore Throat?	Cough?
□ Yes	Yes	Yes	Yes
□ No	□ No	🗆 No	□ No
Shortness of Breath?	Chills?	Headache?	
□ Yes	Yes	Yes	
□ No	□ No	🗆 No	
Have you experienced ar vomiting, diarrhea, loss o Pes No Have you, or anyone you with COVID-19, or been p COVID-19? Yes No Have you been asked to s or a local public health of Yes	of appetite? have been in close placed on quarantin self-isolate or quara	contact with been le for possible con	diagnosed tact with



Covid-19 Daily Self-Screening Questions

Do you have a fever (temperature over 100.4° F or 38° C) without having taken any fever-reducing medications?	Have you experienced new onset of any gastrointestinal symptoms such as nausea, vomiting, diarrhea, or loss of appetite in the last few days?
Do you have a loss of smell or taste?	Have you, or anyone you have
Do you have a cough ?	been in close contact with, been diagnosed with Covid-19 or
Do you have muscle aches?	placed in quarantine for possible exposure to Covid-19 within the
Do you have a sore throat ?	last two weeks?
Do you have shortness of breath ?	Have you been asked to self- isolate or quarantine by a medical
Do you have chills ?	professional or a local public health official within the last two weeks?
Do you have a new or unusual headache?	onicial within the last two weeks?

If you reply YES to any of the questions on the checklist, stay home.

Covid-19 Daily Self-Screening Questions

Do you have a fever (temperature over 100.4° F or 38° C) without having taken any fever-reducing medications?	Have you experienced new onset of any gastrointestinal symptoms such as nausea, vomiting, diarrhea, or loss of appetite in the last few days?
Do you have a loss of smell or taste?	Have you, or anyone you have
Do you have a cough ?	been in close contact with, been diagnosed with Covid-19 or
Do you have muscle aches ?	placed in quarantine for possible exposure to Covid-19 within the
Do you have a sore throat ?	last two weeks?
Do you have shortness of breath?	Have you been asked to self- isolate or quarantine by a medical
Do you have chills ?	professional or a local public health official within the last two weeks?
Do you have a new or unusual headache?	

IIDENTIFYING HIGH-RISK INDIVIDUALS

Currently, information indicates that older adults and people of any age who have serious underlying medical conditions may be at higher risk for severe illness from COVID-19. Those considered at high-risk are people aged 65 years and older, people who live in a nursing home or long-term care facility, and people of all ages with underlying medical conditions, especially if not well-controlled, including:

Anyone with:

- Chronic lung disease or moderate to severe asthma
- Serious heart conditions
- Immune-compromised issues
- Severe obesity (BMI of 40 or higher)
- Diabetes
- Chronic kidney disease undergoing dialysis
- Liver disease

People in high-risk categories should not participate in in-person activities but are encouraged to participate online.





BOY SCOUTS OF AMERICA NARRAGANSETT COUNCIL

Communicating with your Families

Once you have decided to go camping, it is essential to communicate clearly with the families in your unit. You created a communication plan, now it is time to let families know exactly what that plan is– you need to communicate your communication plan!

In this ever-changing environment, it is important to ensure that families know all of the details of your unit's camping plan to help them feel comfortable with the safety of the program and to help them have the answers before they ask you the questions.

When communicating with families, it is important to include these elements:

- Your complete unit camping plan
- Your unit's program calendar
- Your plan for alternate participation for anyone who is uncomfortable or unable to participate in person
- The specifics of your sanitization plan
- The health screening questionnaire
- The COVID-19 Participant Inherent Risk Statement/Waiver
- Your communication plan if an activity needs to be changed or rescheduled
- Your communication plan if a suspected or confirmed COVID-19 case arises
- Remind families that "safe" does not mean "risk-free"
- Remind families that high-risk individuals should take extra precautions, or reconsider in-person participation







Camping Implementation

FOLLOW UNIT COVID PLANS & REINFORCE GUIDELINES

At the beginning of every outing, it is important to make sure that everyone is aware of the unit's COVID plan and to remind everyone of relevant considerations for that camping trip. The plan only works if it is enforced, so it is everyone's responsibility to monitor and reinforce the guidelines throughout the meeting.

MONITORING FOR COVID DURING & AFTER OVERNIGHTERS

People with COVID-19 may show no signs or symptoms of illness, but they can still spread the virus. Some people may be contagious before their symptoms occur. The fact is that someone with COVID-19 may pass the required health screening and be allowed into program activities.

Symptoms of COVID-19 to watch for:

- Fever
- Cough
- Shortness of breath
- Chills
- Headache
- Muscle pain
- Sore throat
- Fatigue
- Congestion
- Loss of taste or smell



· Less common symptoms include nausea, vomiting, and/or diarrhea

Take the following steps to help catch possible cases and prevent the spread of COVID:

- 1. Monitor participants for changing health conditions and symptoms of COVID during all meetings.
- 2. Remind participants that they should avoid high-risk individuals during the next 14 days.
- 3. Remind participants to monitor for symptoms and notify a leader if they are diagnosed within 14 days.

REMEMBER: that in the event of a positive COVID-19 case in your unit, please notify Council at ncbsa/covidreport.



Review and Adjust

After your unit has had a camping trip and put its COVID plan to the test, it is important to review and adjust the plan as necessary to keep everyone safe. State, local, and Council guidelines will continue to change as well, so stay informed with latest updates.

After each meeting, ask the following questions:

1.	Did everyone understand the plan?	Yes	NO
2.	Did everyone follow the plan/guidelines?	Yes	NO
3.	Was the plan effective?	Yes	NO
4.	Have state, local, and/or Council guidelines changed?	Yes	NO

Following assessing your meeting plan, make adjustments as needed and communicate any changes to your families for future meetings.

WHAT IF SOMEONE IN YOUR UNIT TESTS POSITIVE?

Even when all precautions are taken and guidelines are followed, a COVID case may still occur. In the event that this does happen, swift and appropriate follow-up will be required.

Contact the Narragansett Council to report a positive test result. Please have ready your participation log for contact tracing. To report a positive COVID-19 case, please visit NCBSA.org/Covidreport.

Unit participants will have to be notified. A brief email from the unit's leadership should be sent as soon as possible after notification.

Council staff will also contact unit members and the chartered organization.

Unit members who have been in close contact with the individual may be required to quarantine for 14 days as instructed.

Sample Communication for Close Contacts

Greetings Scouting Participants,

We are informing you that a participant (or scout/staff/leader/adult) who was at our camping trip at the same time as you has tested positive for COVID-19. After a review of our participant log, we believe that this individual may have has close contact with you (your child) while at this overnighter.

Close contact is defined by the CDC as being within 6 feet of an individual (who has a confirmed case) for 15 or more minutes.

You should isolate yourself and contact your primary care provider to share this message and seek their advice for monitoring your health. Their instructions will likely include a period of self-isolation and/or instruction to be tested. You may also be contacted by Public Health Officials.





Scout Unit COVID-19 Plan

ation:		Phone:
ation:		
ation:		
GUNITS MUST FOLI		
NG SOCIAL DISTANC		AND LOCAL GUIDELINES (-WEARING
will enforce social dista	ncing guidelines ar	nd wear a facemask at all
will ensure no-contact	petween participan	ts.
 Our unit will ensure that equipment is not shared between participants. 		
Our unit will promote participants hygiene throughout the meeting		
 Our unit will clean and disinfect equipment both during and after use. 		
	nilies that only regi	stered participants will be
• •	•	0,
every individual to cor	-	
. Food and drinks will n	-	
	will ensure no-contact l will ensure that equipm will promote participant will clean and disinfect will communicate to far to participate. will enforce that only participate. will enforce that only participate will enforce the stay-at- be tracked. will enforce the stay-at- be who does not pass the ticipants will bring their of	will promote participants hygiene through will clean and disinfect equipment both du will communicate to families that only regi to participate. will enforce that only participants will be a ng and controlling admission to the meetin will enforce health checks and screenings gevery individual to compete health screen be tracked. will enforce the stay-at-home when sick en the who does not pass the health screening ticipants will bring their own beverages, sn be tracked and drinks will not be shared with c

<u>ZM</u>

NARRAGANSETT COUNCIL

Overnight Camping during COVID and EEE Outbreak

Scout Overnight Camping: Guidance during the Covid-19 Pandemic – EEE Outbreak

November 3, 2020

Narragansett Council properties in Rhode Island are now open for overnight camping. Unfortunately, due to the recent stay at home advisory by Governor Baker, our Massachusetts properties will be closed for overnight activities until this advisory is lifted. Local campgrounds and properties are welcoming campers, also. Here are guidelines to follow for any RI or CT Troop making preparations to camp overnight.

- At this time, units should camp within their state borders. As of 10/27, Connecticut units may camp in Rhode Island. Avoid travelling too far from your home area and always check local travel restrictions.
- Quarantining for 14 days in Rhode Island is not required for Troops returning from States that have less than a 5% positivity test rate. Please refer to the RI Department of Health Website for the current listing: <u>https://health.ri.gov/covid/travel/</u>.
- Massachusetts residents returning to Massachusetts, or anyone travelling to Massachusetts is required to complete a Massachusetts Travel Form prior to arrival, unless you are visiting from a lower-risk State designated by the Department of Public Health. Please refer to the Massachusetts travel order website at: <u>https://www.mass.gov/info-details/covid-19-travel-order</u>
- Single-person tent camping is permitted. Tents should have at a minimum of 6 feet between them, 14 feet between tents is better. Only members of the same household should share a tent. Units should not participate in cabin camping nor use any congregate indoor meeting facilities or shelters unless absolutely necessary due to hazardous weather at this time. All Youth Protection Guidelines should be followed.
- Food should not be shared amongst campers. Each family should bring and prepare their own food. If this is impractical, we ask that you limit the contact that individuals have with the food. We recommend one or two adult servers who sanitize their hands, wear masks and gloves and plate the food to deliver and serve to each camper- no buffet lines or congregating around the food table. Disposable dishware should be used whenever possible and properly disposed of and removed upon departure.
- Bathroom facilities need to be monitored and sanitized on a frequent basis. Bathroom facilities must be sanitized at the beginning of the outing, 3 times each day, and at the end of the outing. Soap and water and hand sanitizer must be provided, and usage must be mandatory before meals, after using the bathroom, between activities, etc.

Only non-contact or low-contact activities/sports are allowed.

Transportation/vehicle travel should be restricted to family members per car.

All other guidance for Scouting activities such as group size, stable groups, social distancing, wearing of face masks, medical forms, signed "Inherent Risk of Infection" documents, etc. are mandatory in addition to the above. Follow the unit guidance document at <u>www.ncbsa.org/coronavirus</u>.

The EEE Outbreak threat is over for 2020.....

Additionally, when we enter late Summer and Fall, please be aware of mosquito-borne illness and restrictions in your area. EEE is very serious, so it is vital that all precautions are followed. Follow common-sense precautions such as limiting time outdoors between dusk and dawn, wearing of long sleeves/long pants and appropriate mosquito repellent. More details on mosquito-borne illness can be found at:

https://www.mass.gov/info-details/massachusetts-arbovirus-update

http://www.dem.ri.gov/programs/agriculture/mosquito-diseases.php

https://portal.ct.gov/mosquito

Suster 2

Please know that the information available to us and local restrictions are evolving constantly. Do not rely on this document alone, be sure to check the Council website for updates and your local and state department of health.

